GTC Prosperity Wealth Fund of Funds Minimum Disclosure Document



October 2015

Investment mandate and objective

The objective of the fund is to deliver market related performances over a rolling 5 year period. The fund is multi-managed to add diversification of investment strategies and sources of returns. The fund is allowed to invest across all local asset classes. The fund has specific manager allocations for capital growth through value investment managers. The managers' use stock selection and fair value to determine fund exposure. The managers prefer concentrated stock exposures, to maximize investment returns.

Risk Profile of the Fund Moderate to High Risk

Investment features:

Regulation 28 Compliant
High Capital growth
Equity market correlation
Local and international exposure

Fund facts:

Multi manager: GTC

Fund classification: SA - Multi Asset - Flexible Fund Investment managers: Coronation, Prudential, SEI,

Taquanta, 36One,

Momentum, GTC and Sanlam.

Benchmark: CPI + 5% Auditors: KPMG Inc

Management company: GTC Management Company

Inception date: June 2012
Trustee: Societe General
Fund size: R838 937 618

Target return: Composite Benchmark (49%

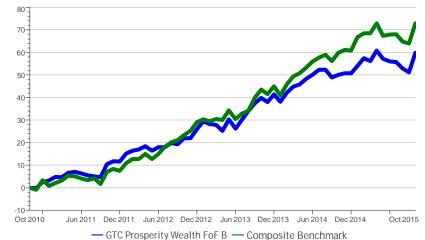
FTSE/JSE Shareholder Weighted Index, 13.50% Cash and 13.50% Bonds and 24% Offshore Equity)

Income declarations: 28 February & 31 August
Income distribution: First day of following month
Value distributed: March 2015: September 2015

0.8633 0.4076

NAV & dealing prices: Class B: R 1.2591 Valuation: Priced a day in arrears

5 year cumulative performance history (%)



Performance history (%)

	1 Year	2 Years*	3 Years*	4 Years*	5 Years*	Since Inception
GTC Prosperity Wealth FoF Class A'	6.12	7.13	9.39	9.69	9.84	9.72
GTC Prosperity Wealth FoF Class B'	6.45	6.88	9.41	9.68	9.83	9.72
Composite Benchmark*	8.18	9.77	11.88	12.74	11.57	13.31

^{*}Composite Benchmark (49% FTSE/JSE Shareholder Weighted Index, 13.50% Cash, 13.50% Bonds and 24% Offshore Equity)
**Performance before June 2012 based on actual manager return in constructed blend. Performance from 1 June 2012

Total Expense Ratio (TER)

A Total Expense Ratio (TER) is a measure of a portfolio's assets that are relinquished as operating expenses. The total operating expenses are expressed as a percentage of the average value of the portfolio. Included in the TER is the proportion of costs that are incurred by the performance component, fee at target, trading costs (including brokerage, VAT, STT, STRATE and insider trading levy) and other expenses. These are disclosed separately as percentages of the net asset value. A higher TER ratio does not necessarily imply a poor return, nor does a low TER imply a good return. The current TER cannot be regarded as an indication of future TERs.

Base Fees	1.61%
Perfomance Fees	1.77%
TER*	3.38%
TERs shown include VAT	

*as at June 2015

reports NAV to NAV.
*Annualised

[^]lump sum investment performances quoted.

[^]Income distributions not included in the performance calculation.

[^]Performance is calculated for the portfolio; individual investor performance may differ as a result of initial fees, the actual investment date, the date of reinvestment and dividend withholding tax.

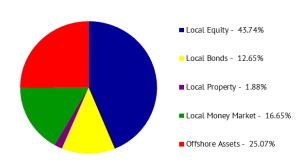
^{**}Offshore assets were added to the Fund with effect from 1 September 2015

GTC Prosperity Wealth Fund of Funds Minimum Disclosure Document

consult • partner • manage

October 2015

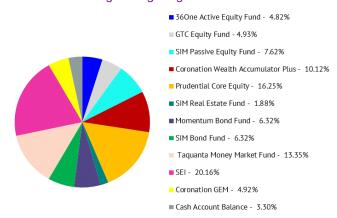
Asset class exposure



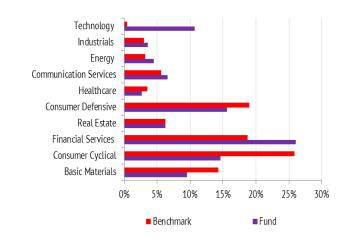
Top 10 equity holdings (%)

Naspers Ltd	9.29
British American Tobacco PLC	4.80
Mtn Group Ltd	4.31
Firstrand Ltd	4.26
Sasol Ltd	4.18
Old Mutual Plc	2.92
Standard Bank Group Ltd	2.82
SABMiller Plc	2.69
Steinhoff International Holdings Ltd	2.68
Woolworths Holdings Ltd	2.20
Total	40.16

Investment manager weighting



Equity sector breakdown



Risk statistics (%)

Tracking Error	3.45
Portfolio Volatility	7.01

GTC Prosperity Wealth Fund of Funds Minimum Disclosure Document



October 2015

Contact Us

Managers: GTC

GTC @Grant Thornton, The Wanderers Office Park, 52 Corlett Drive, Illovo

Telephone: (010) 597 6800

E-mail: info@gtc.co.za, web: www.gtc.co.za

Administrators: Global Independent Administrators

1st Floor, Suite 7, Building B, Hurlingham Office Park, 59 Woodlands Avenue,

Hurlingham Manor, Sandton

Tel: 010 594 2124

Trustees: Société Générale

160 Jan Smuts Avenue, 2nd floor, Rosebank, Johannesburg, 2096

Tel: 011 448 8800

Disclaimer

This is a minimum disclosure document. GTC Management Company is a member of ASISA. Collective Investment Schemes in Securities are generally medium to long term investments. The value of participatory interests may go down as well as up and the manager does not provide any guarantee either with respect to the capital or the return of a portfolio. CIS's are traded at ruling prices and can engage in borrowing and scrip lending. Different classes of units apply to these portfolios and are subject to different fees and charges. A schedule of fees and charges and maximum commissions is available on request from the manager. The manager has a right to close portfolios to new investors in order to manage them more efficiently in accordance with their mandates. Commission and incentives may be paid and if so, would be included in the overall costs. Forward pricing is used. The manager may borrow up to 10% of the market value of the portfolio to bridge insufficient liquidity. Actual investment performance will differ based on the initial fees applicable, the actual investment date and the date of reinvestment of income. Past performance is not indicative of future performance. Performance is calculated for the portfolio as well as that the individual investor. Performance may differ as a result of initial fees, the actual investment date, the date of reinvestment and dividend withholding tax. The investment performance is for illustrative purposes only. Dealing prices are calculated on a net asset value and auditor's fees, bank charges and trustee fees are levied against the portfolios. GTC does not provide any guarantee either with respect to the capital or the return of a portfolio. Risk profile of the fund ranges from low risk to high risk with a low risk potentially associated with lower rewards and a high risk with potentially higher rewards. Fund of funds are portfolios that invests in portfolios of collective investment schemes that levy their own charges, which could result in a higher fee structure for the fund of funds. GTC does not provide any guarantee either with respect to the capital or the return of a portfolio. Risk profile of the fund ranges from low risk to high risk with a low risk potentially associated with lower rewards and a high risk with potentially higher rewards. GTC's portfolios are valued daily at approximately 15h00. Instructions must reach Silica before 14h00 to ensure same-day valuation. One can also obtain additional information on GTC products on the GTC website and all price related queries or information is readily available on request. GTC is an Authorised Financial Services Provider. FSP731.