GTC Prosperity Wealth Fund of Funds Minimum Disclosure Document



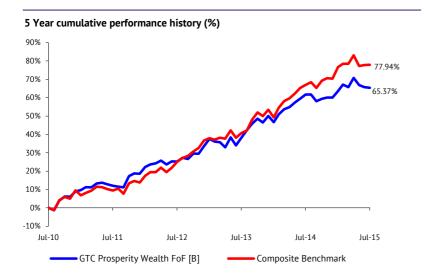
31 July 2015

Investment mandate and objective

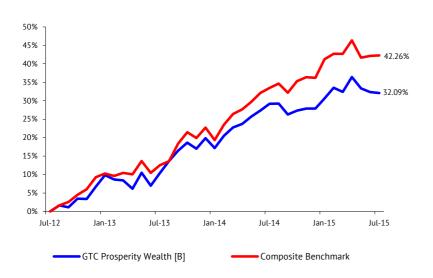
The objective of the fund is to deliver market related performances over a rolling 5 year period. The fund is multi-managed to add diversification of investment strategies and sources of returns. The fund is allowed to invest across all local asset classes. The fund has specific manager allocations for capital growth through value investment managers. The managers' use stock selection and fair value to determine fund exposure. The managers prefer concentrated stock exposures, to maximize investment returns.

Investment features:

Regulation 28 Compliant High Capital growth Equity market correlation Local market exposure



3 Year cumulative performance history (%)



Risk Profile of the Fund Moderate to high Risk

Fund Facts

GTC Multi manager:

Fund Classification: SA Multi Asset Flexible fund Investment Managers: Coronation, Prudential, Taquanta,

36One. Momentum, GTC and

Benchmark: CPI + 5%

KPMG Inc Auditors: Management Company:

GTC Management Company June 2012 Inception date:

Fund size: R 591 233 421 Trustee: Societe General

Composite Benchmark (62.50% Target Return:

FTSE/JSE Shareholder Weighted Index. 18.75% Cash and 18.75%

Bonds)

Income declarations: 28 February & 31 August Income distribution: First day of following month

Value Distributed:

Class B

March 2015: September 2014: 0.8633 0.000

NAV & dealing prices: Class B

1 304456

Valuation: Priced a day in arrears

Total expense ratio (TER)

A Total Expense Ratio (TER) is a measure of a portfolio's assets that are relinquished as operating expenses. The total operating expenses are expressed as a percentage of the average value of the portfolio. Included in the TER is the proportion of costs that are incurred by the performance component, fee at target, trading costs (including brokerage, VAT, STT, STRATE and insider trading levy) and other expenses. These are disclosed separately as percentages of the net asset value. A higher TER ratio does not necessarily imply a poor return, nor does a low TER imply a good return. The current TER cannot be regarded as an indication of future TERs.

1.62% Base Fee Performance Fee 1.78%

WTER* 3.40%

WTERs shown include VAT

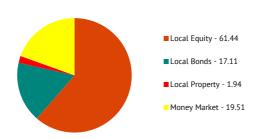
*as at March 2015

GTC Prosperity Wealth Fund of Funds Minimum Disclosure Document

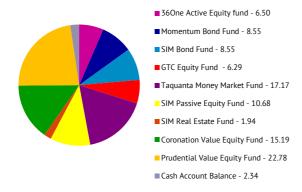


31 July 2015

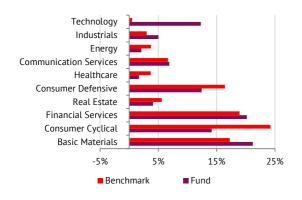
Asset class exposure (%)



Investment manager weighting (%)



Equity Industry breakdown (%)



Performance history (%)

	1 Year	2 Year*	3 Year*	4 Year*	5 Year*	Since Inception
GTC Prosperity Wealth FoF Class A*	1.85	9.56	9.71	10.22	10.58	9.62
GTC Prosperity Wealth FoF Class B*	2.25	9.38	9.72	10.23	10.58	9.63
Composite Benchmark ²	6.58	12.43	12.47	12.93	12.22	13.42

^{*} Annualised

Top 10 equity holdings (%)

	% of Equity
NASPERS LIMITED	10.96
MTN GROUP LTD	6.16
BRITISH AMERICAN TOBACCO PLC	5.80
STANDARD BANK GROUP LIMITED	5.43
MONDI PLC	3.98
OLD MUTUAL PLC	3.85
ANGLO AMERICAN PLC	3.81
STEINHOFF INT HLDG	3.27
THE FOSHINI GROUP LTD	2.48
NEDBANK GROUP LIMITED	2.43
TOTAL	48.16

Fund statistics (%):

Tracking Error	3.56
Portfolio Volatility	6.47

² (62.50% FTSE/JSE SWIX, 18.75% Cash and 18.75%)

^{*}Performance before June 2012 based on actual manager return in constructed blend. Performance from 1 June 2012 reports NAV to NAV.

[^]lump sum investment performances quoted.

[^]Income distributions not included in the performance calculation.

[^]Performance is calculated for the portfolio; individual investor performance may differ as a result of initial fees, the actual investment date, the date of reinvestment and dividend withholding tax.

GTC Prosperity Wealth Fund of Funds Minimum Disclosure Document



31 July 2015

Contact Us

Managers:

GTC @Grant Thornton, The Wanderers Office Park, 52 Corlett Drive, Illovo Telephone: (010) 597 6800

E-mail: info@gtc.co.za, web: www.gtc.co.za

Administrators:

1st Floor, Suite 7, Building B, Hurlingham Office Park, 59 Woodlands Avenue, Hurlingham Manor, Sandton Tel: 010 594 2124

Trustees:

160 Jan Smuts Avenue, 2nd floor, Rosebank, Johannesburg, 2096 Tel: 011 448 8800

Disclaimer

This is a minimum disclosure document. GTC Management Company is a member of ASISA. Collective Investment Schemes in Securities are generally medium to long term investments. The value of participatory interests may go down as well as up and the manager does not provide any quarantee either with respect to the capital or the return of a portfolio. CIS's are traded at ruling prices and can engage in borrowing and scrip lending. Different classes of units apply to these portfolios and are subject to different fees and charges. A schedule of fees and charges and maximum commissions is available on request from the manager. The manager has a right to close portfolios to new investors in order to manage them more efficiently in accordance with their mandates. Commission and incentives may be paid and if so, would be included in the overall costs. Forward pricing is used. The manager may borrow up to 10% of the market value of the portfolio to bridge insufficient liquidity. Actual investment performance will differ based on the initial fees applicable, the actual investment date and the date of reinvestment of income. . Past performance is not indicative of future performance. Performance is calculated for the portfolio as well as that the individual investor. Performance may differ as a result of initial fees, the actual investment date, the date of reinvestment and dividend withholding tax. The investment performance is for illustrative purposes only. Dealing prices are calculated on a net asset value and auditor's fees, bank charges and trustee fees are levied against the portfolios. GTC does not provide any guarantee either with respect to the capital or the return of a portfolio. Risk profile of the fund ranges from low risk to high risk with a low risk potentially associated with lower rewards and a high risk with potentially higher rewards. Fund of funds are portfolios that invests in portfolios of collective investment schemes that levy their own charges, which could result in a higher fee structure for the fund of funds. GTC does not provide any quarantee either with respect to the capital or the return of a portfolio. Risk profile of the fund ranges from low risk to high risk with a low risk potentially associated with lower rewards and a high risk with potentially higher rewards. GTC's portfolios are valued daily at approximately 15h00. Instructions must reach Silica before 14h00 to ensure same-day valuation. One can also obtain additional information on GTC products on the GTC website and all price related queries or information is readily available on request. GTC is an Authorised Financial Services Provider. FSP731.