# EB Conservative Pension Fund

December 2013

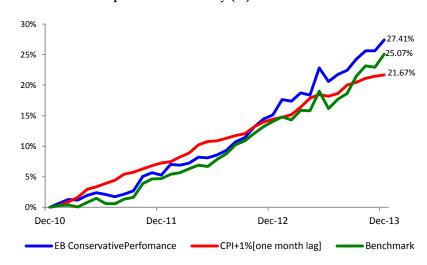
#### Investment mandate and objective

The conservative balanced fund comprises of both local and international asset classes, with a low to medium exposure to equities, with downside equity protective strategies. The fund is Regulation 28 compliant and aims to outperform inflation plus 1% over rolling 3 year periods, with no negative rolling 12 month period. International exposure is between 7.5% and 12.5% of the fund value. The fund consists of GTC specialist unit trust funds through segregated mandates with niche investment managers. The managers have discretion over their asset allocation, which ensures a balance between capital preservation and investment returns.

Investment features:

Regulation 28 Compliant Capital preservation Flexible asset allocation Local and international exposure

3 Year cumulative performance history (%)



#### Performance history (%)

	1 Year	2 Year*	3 Year*	4 Year*	5 Year*
EB Conservative Pension Fund <sup>1</sup>	10.68	10.02	8.41	8.18	9.10
Target–CPI+1% (1 month lag) <sup>2</sup>	6.30	6.51	6.76	6.19	6.35
Composite Benchmark** <sup>1</sup>	9.69	9.31	7.74	7.04	5.91
FTSE/JSE SWIX <sup>1</sup>	18.94	23.00	15.83	16.63	18.83
ALBI <sup>1</sup>	-0.86	6.44	6.70	8.30	6.06
SteFi <sup>1</sup>	3.62	3.80	3.92	4.27	4.91

Risk Profile of the Fund Low to Moderate Risk

#### **Fund Facts**

Benchmark:

Multi manager: GTC

Investment manager:

Prescient, Coronation,

ABSA, SEI Inception date: July '06 Fund size:

R 16 818 974

Composite Benchmark 60% DOASFL (South African Multi Asset Class – Plexcrown) 15% ALBI, 15% SteFi, 10% International)

CPI + 1% over 3 year Target return:

rolling periods, without incurring a negative 12 month

1.90%

period

#### Weighted Total Expense Ratio (WTER)

A Weighted Total Expense Ratio (WTER) is a measure of a portfolio's assets that are relinquished as operating expenses. The weighted total operating expenses are expressed as a percentage of the average value of the portfolio's underlying unit trusts held by the portfolio. Included in the WTER is the proportion of costs that are incurred by the performance component, fee at benchmark, trading costs (including brokerage, VAT, STT, STRATE and insider trading levy) and other expenses. These are disclosed separately as percentages of the net asset value. A higher WTER ratio does not necessarily imply a poor return, nor does a low WTER imply a good return. The current WTER cannot be regarded as an indication of future WTERs

WTERs shown include VAT

\*as at September 2013

**Contact Details** 

Grant Thornton Office Park 137 Daisy Street Sandown Johannesburg

Telephone: (011) 322 4752 Fax: (011) 322 4160 E-mail: info@gtc.co.za Web: www.gtc.co.za



<sup>\*</sup> Annualised
\*\* 60% DOASFL, 15% ALBI, 15% SteFi, 10% Offshore

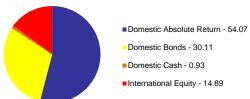
<sup>&</sup>lt;sup>1</sup> The stated performance is after fees have been deducted

<sup>&</sup>lt;sup>2</sup>Up until Dec 08 CPIX figures were used, from Jan 09 CPI figures are used

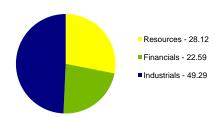
# **EB** Conservative Pension Fund

# December 2013

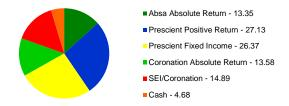
### Asset class exposure - effective (including derivatives) (%)



### Equity industry breakdown (%)



### Investment manager weighting (%)



## Top 10 equity holdings (%)

	% of Equity
BHPBILL	7.92
SABMILLER PLC	6.35
RICHEMONT(CIE FIN)	5.67
ANGLO	5.37
MTN GROUP	5.04
NASPERS-N-	4.22
SASOL	3.67
STANDARD BANK GP	2.83
BRITISH AMERICAN TOBACCO	2.76
INTU PROPERTIES	2.48
Total	46.31

### Fund statistics (%)

Tracking Error (equity only)	6.17
Portfolio Volatility (equity portion only)	8.58