GTC Prosperity Wealth (GTC Market Plus)

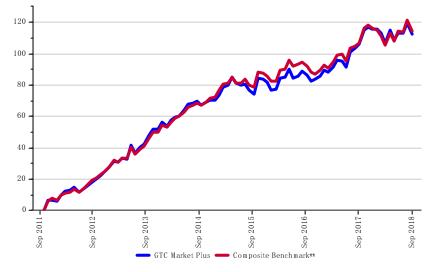
30 September 2018

Investment mandate and objective

This portfolio has been designed for capital growth through direct market exposure. The portfolio has international exposure which offers diversification and a local currency hedge.

Investment features: Regulation 28 compliant Maximum equity exposure Local and international exposure

7 year cumulative performance history (%)



Fund facts:

| Multi manager: | GTC |
|----------------------|--|
| Investment managers: | Coronation, Prudential, SEI, Taquanta, 36One, Aluwani Capital, GTC and Sanlam. |
| Management company: | GTC Management Company |
| Target return: | Composite Benchmark (50% FTSE/JSE SWIX, 5% Cash, 15% Bonds, 5% Property and 25% Offshore) |

Performance (%)

| 7 Years* | 5 Years* | 3 Years* | 1 Year |
|----------|---|--|---|
| 11.36 | 7.50 | 6.77 | 2.91 |
| 11.53 | 7.94 | 6.27 | 3.84 |
| 11.26 | 6.45 | 4.01 | -0.65 |
| 6.32 | 5.57 | 6.07 | 5.55 |
| 4.84 | 5.24 | 5.78 | 5.74 |
| 18.36 | 13.42 | 11.08 | 14.78 |
| | 11.36 11.53 11.26 6.32 4.84 | 11.36 7.50 11.53 7.94 11.26 6.45 6.32 5.57 4.84 5.24 | 11.36 7.50 6.77 11.53 7.94 6.27 11.26 6.45 4.01 6.32 5.57 6.07 4.84 5.24 5.78 |

*Annualised

The stated performance is after fees have been deducted

**Composite Benchmark

50% FTSE/JSE Shareholder Weighted Index, 5% Cash and 15% Bonds, 5% Property, 25% Offshore

consult • partner • manage

Risk profile of the fund

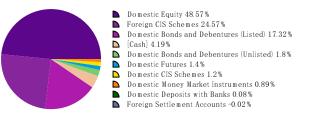
High risk

Please note that this document is an INFORMATION SHEET meant only for illustrative purposes and is not a fund fact sheet.

GTC Prosperity Wealth (GTC Market Plus)

30 September 2018

Asset class exposure

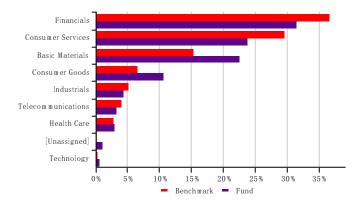




Investment manager weighting



Equity sector breakdown



Top 10 equity holdings (% of fund)

| Naspers Limited Class N | 7.36 |
|--|-------|
| Sasol Limited | 2.62 |
| BHP Billiton Plc | 2.44 |
| Standard Bank Group Limited | 2.37 |
| Anglo American plc | 2.23 |
| British American Tobacco p.l.c. | 1.97 |
| Compagnie Financiere Richemont SA Depositary | 1.86 |
| Old Mutual Ltd. | 1.48 |
| MTN Group Limited | 1.28 |
| FirstRand Limited | 1.19 |
| Total | 24.80 |
| | |

Risk statistics (%): 7 years rolling

| Tracking error | 2.19 |
|-------------------------------|------|
| Annualized standard deviation | 7.77 |